

### Australia from Montreal to Sydney -A History of a Change in Model



- **★** Dr Frank Pyke
- \* Mr Ken Norris

National Elite Sports
Council of Australia







2<sup>nd</sup> International Forum on Elite Sport
Centre d'Alt Rendiment of Sant Cugat
Catalonia, Spain
September 2001



### Introduction

- \*Australia's sporting heritage
- \*Australia at the Olympic Games
- \*Critical periods
- 1950's and 60's
- 1970's
- 1980's and 90's









### Australian Olympic Medal Tally 1956-1976

Olympic Games	Gold	Silver	Bronze	Total
1956 Melbourne	13	8	14	35
1960 Rome	8	8	6	22
1964 Toyko	6	2	10	18
1968 Mexico City	5	7	5	17
1972 Munich	8	7	2	17
1976 Montreal	0	1	4	5




## Development of Sports Institutes and Academies



★ Australian Instituteof Sport (AIS) – 198Canberra

★ Decentralised AIS Programs



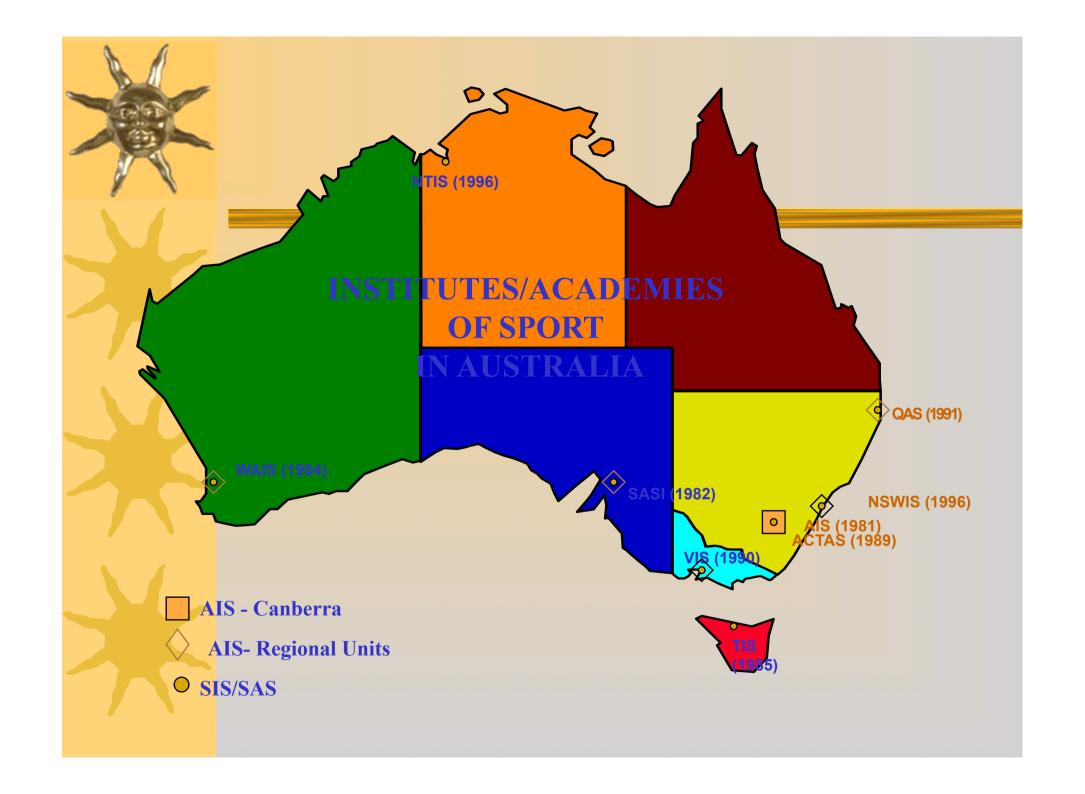


## Development of Sports Institutes and Academies

\* Emergence of State
Institutes and
Academies

★ National Elite Sports Council (NESC)







### Australian Olympic Medal Tally 1980-2000

Olympic Games	Gold	Silver	Bronze	Total
1980 Moscow	2	2	5	9
1984 Los Angeles	4	8	12	24
1988 Seoul	3	6	5	14
1992 Barcelona	7	9	11	27
1996 Atlanta	9	9	23	41
2000 Sydney	16	25	17	58



# Number of Sports in Australia Winning Olympic Medals

1956 7	7	198		
1960	4	198		
1964	5	198		
1968	5	199		
1972	4	199		
1976	4	200		



## Development of Sports Institutes and Academies

- **★** Spread of talent
- **★** Diversity of Sports
- \* Olympic
- \* Paralympic
- \* Non- Olympic







# INSTITUTE/ ACADEMY NETWORK

- \* Relationships with NSO's
- **★** Sports specific planning





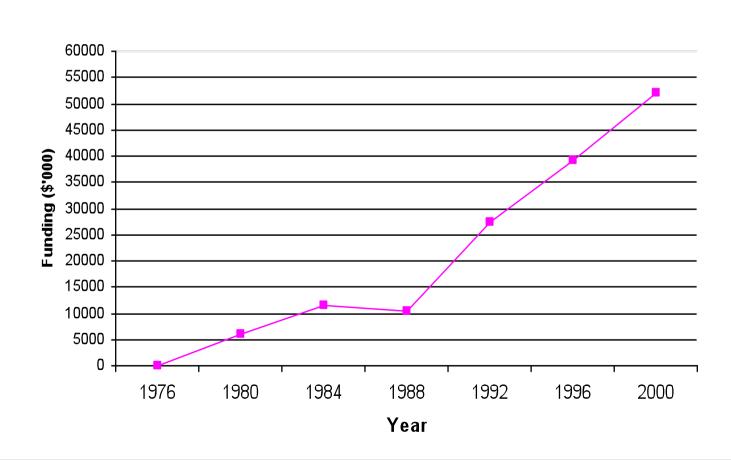
### ADEQUATE FUNDING

Correlationbetween fundingand performance



## Commonwealth Government Funding to Olympic Sports in Olympic years 1976-2000

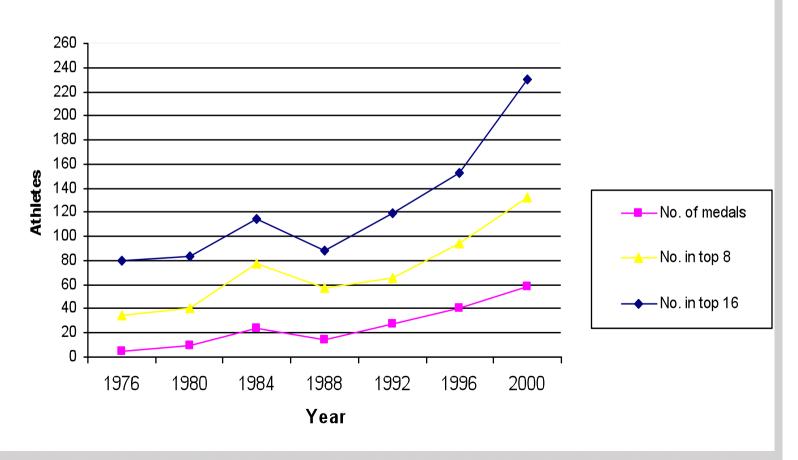
### Commonwealth Government Funding to Olympic Sports (Olympic years only) 1976 to 2000





### Australia's Olympic Games Performance 1976-2000

#### Australia's Olympic Games Performances 1976 to 2000






#### TARGETED SUPPORT

★ 1989 Eight Sports Targeted







# Olympic Medal Tally in Targeted Sports

Seoul	l(88)	Barcelona(92)	Atlanta(96)	Sydney(00)
Athletics	2	2	2	3
Basketball (M)	0	0	0	0
Basketball (W)	0	0	1	1
Canoeing	2	3	3	2
Cycling	4	5	5	6
Gymnastics	0	0	0	0
Hockey (M)	0	1	1	1
Hockey (W)	1	0	1	1
Rowing	0	2	6	5
Swimming	3	9	12	18
Total (Targeted Sports	s) 12	22	31	37
Total (All Sports)	14	27	41	58



#### TARGETED SUPPORT


- \* Employment of Head Coaches
- \* More international competition
- **★** State based ITC programs
- **★** Olympic Athlete Program (OAP)





### PROGRAM DECENTRALISATION

- \* AIS and growth of NTC Programs (formerly ITC)
- Choice of ProgramModel





### COACHING EXPERTISE

Coachingas a professionLocal andInternationalcoaches





### UTILISATION OF SUPPORT SERVICES

- \* Sports Science
- **★** Sports Medicine
- **★** Strength and Conditioning
- \* Athlete Career Education
































### Challenges For the Future



- **★** Increase sports participation
- **★** Improve pathways for athletes and coaches
- **★** Improve integration of support services



### Challenges For the Future



- **★** Encourage research and innovation
- \* Retain specialist Personnel
- \* Ensure adequate funding



### Conclusion

\* Australian sports culture



**\*** Community attitude

