





oldeportes' High Performance Center

★coldeportes

weight: Coldeparted press & reades offi-

Bogotá - Colombia

# Biomechanical evaluation: The Sports Science Center Experience

# Natalia Rodríguez Zárate

Biomedical Engineer Sport Science Center-Coldeportes Biomechanics Laboratory Coordinator

Nrodriguez@coldeportes.gov.co

Bogotá, October 31, 2014



Coldeportes' High Peformance Center - Bogotá, Colombia - October 29th to 31st, 2014

Q

For more information contact



#### **BIOMECHANICS LABORATORY STAFF**

# COORDINATOR



Natalia Rodríguez Zárate Biomedical Engineer Nrodriguez@coldeportes.gov.co

# **BIOMECHANICS ANALYST**



Alfredo Restrepo Marín Degree in Physical Education Alrestrepo@coldeportes.gov.co







"Talent wins games, but <u>teamwork</u> and intelligence wins championships". — *Michael Jordan* 

#### **MULTIDISCIPLINARY STAFF**



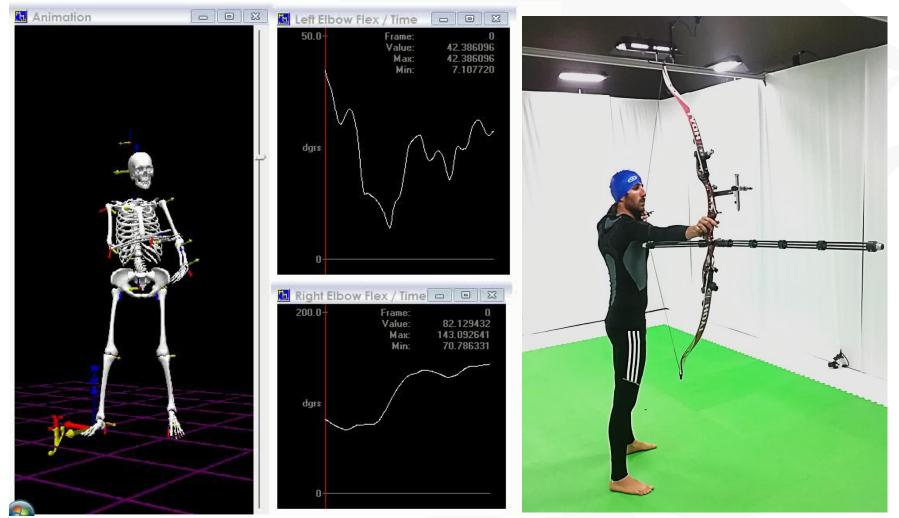






#### PROSPERIDAD PARA TODOS

### **BIOMECHANICS LABORATORY**



National Archery Team; Software Motion Monitor- Biomechanics Lab. Coldeportes





#### **BIOMECHANICS LABORATORY**

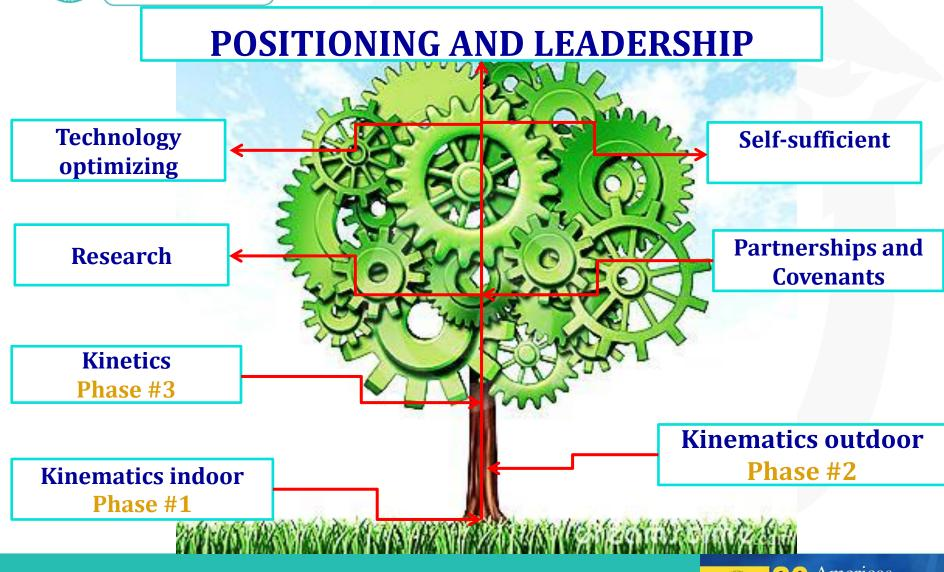


Paralimpic Powerlifting; Labs Biomechanics, Neuroscience and Physiology Coldeportes



### **BIOMECHANICS LABORATORY MISSION AND VISION**



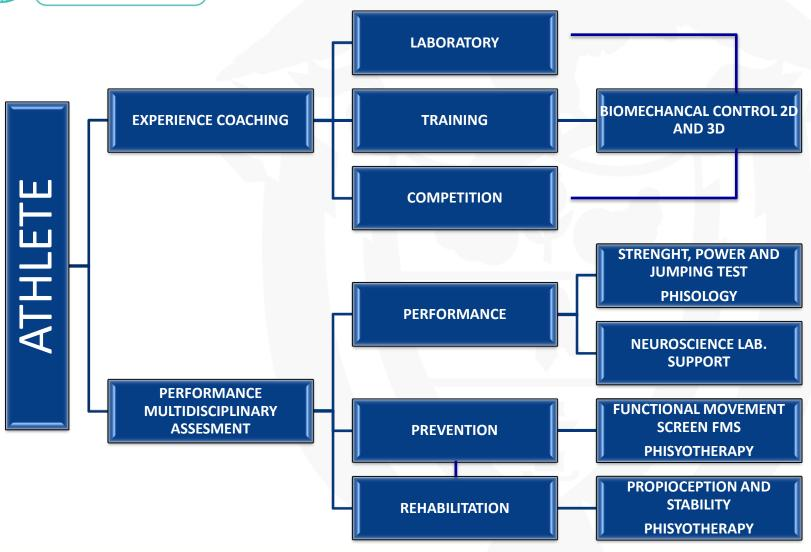




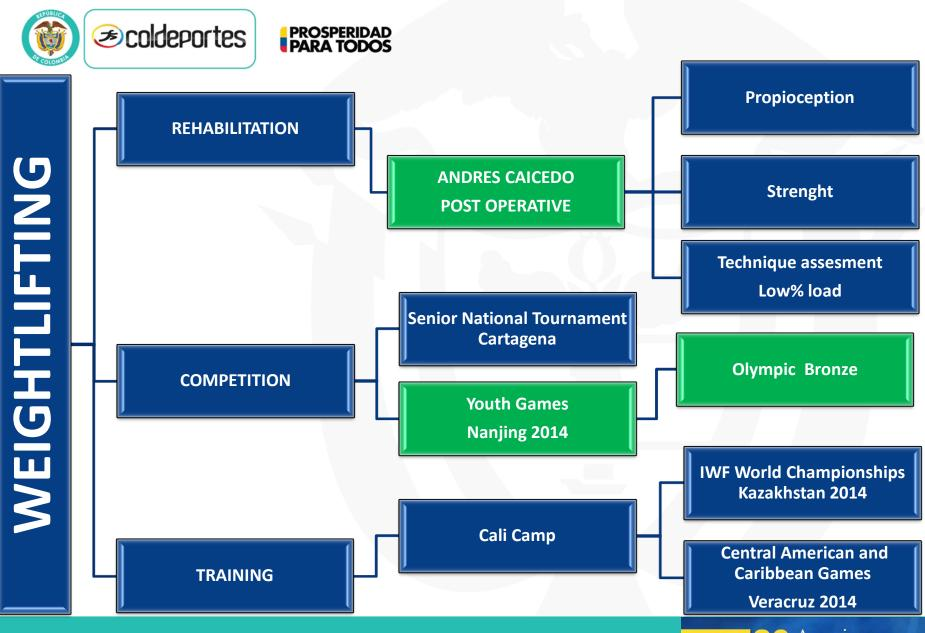
#### **COLDEPORTES BIOMECHANICS LAB SUPPORT**



#### PROSPERIDAD PARA TODOS







Coldeportes' High Peformance Center - Bogotá, Colombia - October 29th to 31st, 2014

Americas Continental Forum

ASPC





#### **BIOMECHANICS CONTROL**

# **ÁNDRES MAURICIO CAICEDO**

AGE:

17 years old

**SPORT:** 

Weightlifting

**DISCIPLINE:** 

69 kg

COACH:

Oswaldo Pinilla Rueda- National coach

#### **ACHIEVEMENTS:**

Youth Games Nanjing 2014

Bronze Medal 69 kg-290 kg.

132 kg. Jerk and 158kg. Clean and Jerk

Coldeportes' High Peformance Center - Bogotá, Colombia - October 29th to 31st, 2014

PROSPERIDAD



#### **BIOMECHANICS CONTROL**



# **PHYSIOTHERAPY MANAGEMENT**





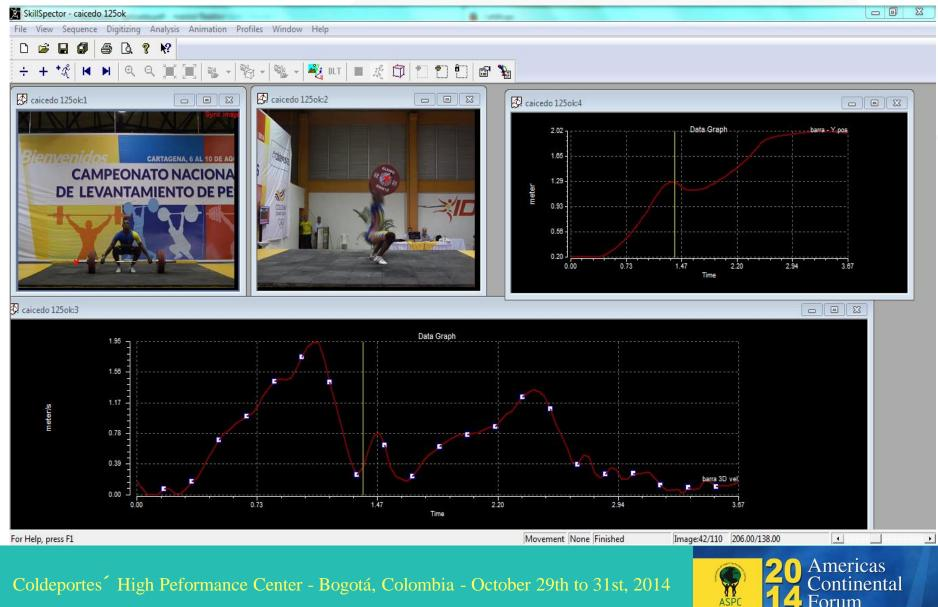
### **TECHNIQUE ASSESMENT LOW% LOAD**





#### SENIOR NATIONAL TOURNAMENT CARTAGENA AUGUST 5th 2014

Forum



PROSPERIDAD PARA TODOS



#### SENIOR NATIONAL TOURNAMENT CARTAGENA AUGUST 5th 2014



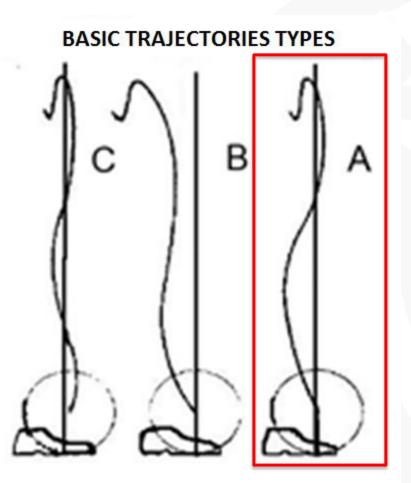
Coldeportes' High Peformance Center - Bogotá, Colombia - October 29th to 31st, 2014


PROSPERIDAD PARA TODOS





#### IWF WORLD CHAMPIONSHIPS KAZAKHSTAN 2014 CALI CAMP



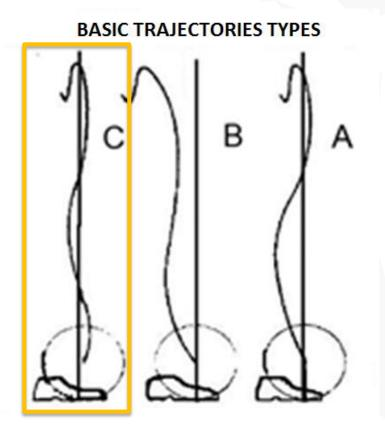


## **OSCAR FIGUEROA**









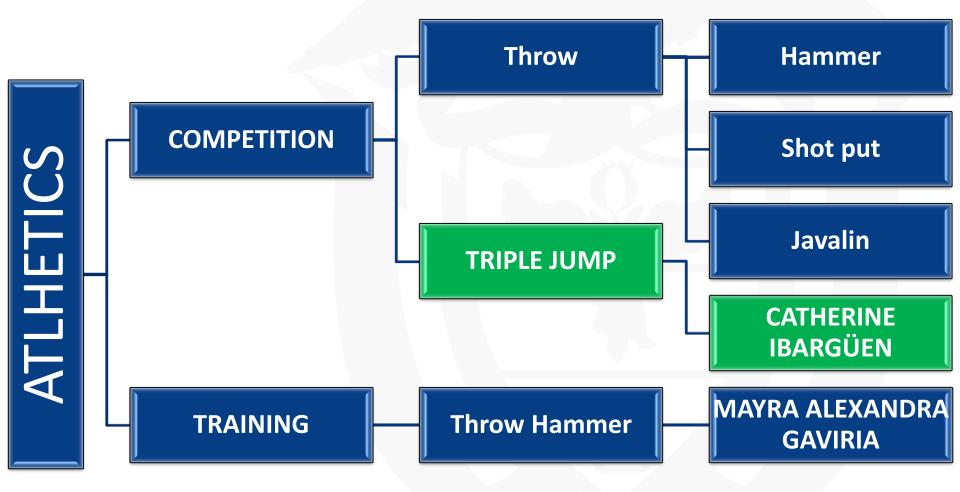








#### **BIOMECHANICS CONTROL CONVENTIONAL SPORTS**







#### PROSPERIDAD PARA TODOS

#### **BIOMECHANICS CONTROL**



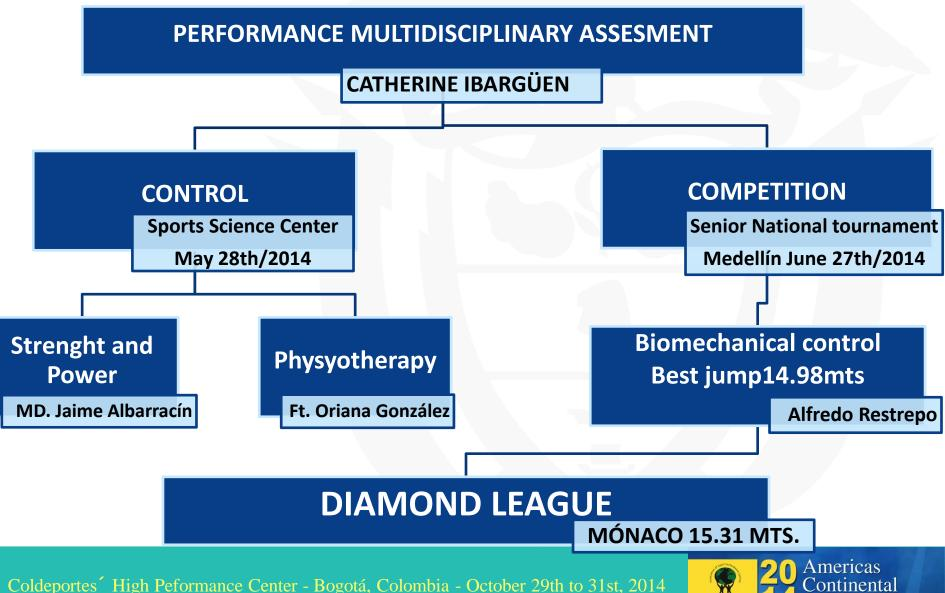
# **CATHERINE IBARGÜEN**

BIRTH DATE:									
February 12th of 1984									
SPORT:									
Athletics									
DISCIPLINE:									
Triple Jump									
COACH:									
Ubaldo Duany									
ACHIEVEMENTS:									
Diamond league:	<ul> <li>Olympic Games</li> </ul>								
2014	London 2012								
Monaco 15,31 mts. Silver Medal									





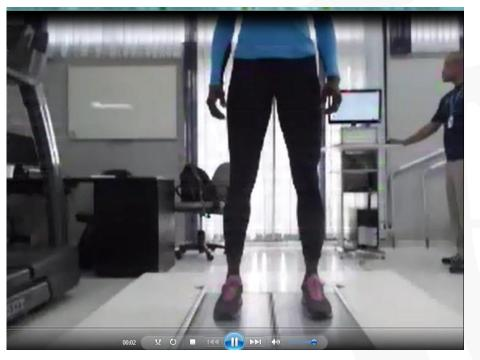
Forum







#### **BIOMECHANICS CONTROL**



# kinetics analysis with force plataform CATHERINE IBARGÜEN





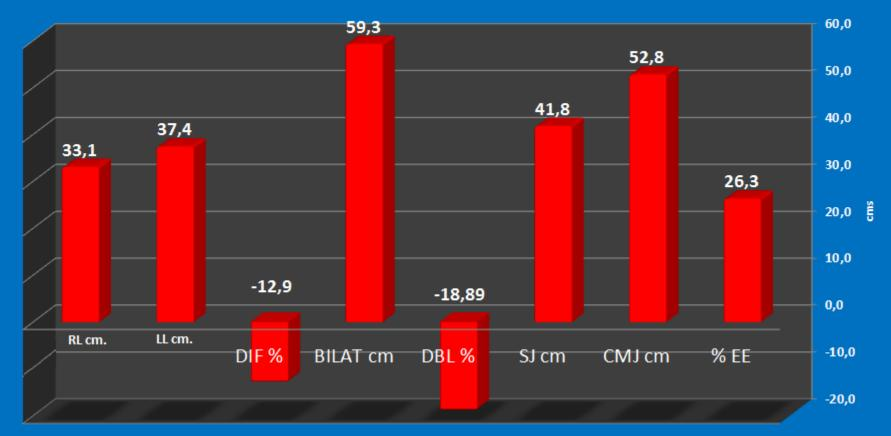


#### **BIOMECHANICS CONTROL**

# **Jumping test**

PROSPERIDAD PARA TODOS

### Catherine Ibargüen May 28th 2014



Jumping Test Results with contact plataform - Axon Jump.contact





# **ISOKINETIC STRENGTH**




# **PHYSIOTHERAPY MANAGEMENT**







#### SENIOR NATIONAL TOURNAMENT MEDELLÍN JUNE 27TH/2014 5th Attempt=14.98mts.

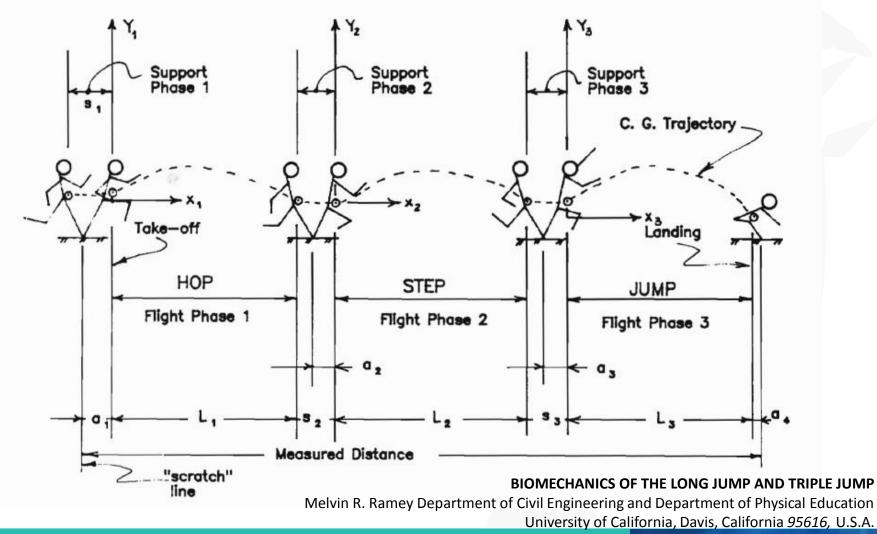






# BIOMECHANICAL ANALYSIS OF THE HORIZONTAL JUMPING EVENTS AT THE 2009 IAAF WORLD CHAMPIONSHIPS IN ATHLETICS

BY LUIS MENDOZA AND EBERHARD NIXDORF/ TRANSLATED FROM THE ORIGINAL GERMAN BY JÜRGEN SCHIFFER



Coldeportes' High Peformance Center - Bogotá, Colombia - October 29th to 31st, 2014

ASPE 20 Americas Continental 14 Forum



Results of the women's triple jump final (m) at the 2009 IAAF World Championships in Athletics (wind readings are shown in parentheses in m/sec)

Pos	Athlete (Country)	Round							
		1	2	3	4	5	6		
17 Aug	gust – 20:00								
1	Yargeris Savigne (CUB)	14.45 (0.5)	14.14 (-0.2)	14.89 (-0.1)	14.85 (0.0)	<b>14.95</b> (1.3)	14.39 (0.0)		
2	Mabel Gay (CUB)	13.87 (-0.3)	14.50 (-0.1)	×	14.61 (-0.2)	14.48 (0.5)	14.04 (0.1)		
3	Anna Pyatykh (RUS)	13.72 (-0.3)	14.23 (-0.1)	13.66 (0.0)	14.58 (-0.4)	14.46 (-0.2)	14.53 (0.0)		
4	Biljana Topic (SRB)	14.21 (0.1)	14.38 (0.0)	14.27 (-0.5)	14.52 (-0.1)	14.43 (0.8)	14.10 (-0.1)		
5	Trecia Smith (JAM)	14.31 (0.4)	×	×	14.41 (0.1)	14.48 (-0.2)	×		
6	Tatyana Lebedeva (RUS)	×	14.37 (0.0)	14.23 (0.0)	14.22 (-0.2)	14.26 (0.1)	14.28 (0.0)		
7	Cristina Bujin (ROU)	14.26 (-0.2)	14.00 (-0.2)	14.03 (0.3)	14.20 (-0.2)	14.16 (-0.2)	14.15 (0.1)		
8	Dana Veldáková (SVK)	14.25 (-0.2)	x	12.86 (0.1)	14.14 (-0.2)	14.19 (0.0)	14.13 (0.2)		
9	Limei Xie (CHN)	14.16 (-0.1)	11.46 (0.0)	14.06 (0.3)					
10	Olga Rypakova (KAZ)	×	13.91 (-0.2)	13.71 (0.0)					
11	Teresa Nzola Meso (FRA)	13.77 (-0.2)	13.79 (0.0)	×					
12	Gisele de Oliveira (BRA)	×	<b>13.19</b> (-0.2)	-					

## Catherine Ibargüen - attempt #5 - 14.98 mts (+3.8)





Characteristics of the hop in the individual best jumps in the women's triple jump final at the 2009 IAAF World Championships in Athletics

Name	Studied Attempt	Horizontal Velocity	Loss of Horizontal Velocity	Vertical Velocity	Angle of Projection	Take-off Duration	Inclination Angle	Trunk Angle TD	Trunk Angle TO	Lead- leg Angle TO	Lead- leg Velocity TO
		[m/sec]	[m/sec]	[m/sec]	[°]	[sec]	[°]	[°]	[°]	[°]	[º/sec]
Savigne	5	8.63	0.76	2.49	16	0.107	16	90	87	-17	814
Gay	4	8.12	0.75	2.34	16	0.133	18	89	87	-14	651
Pyatykh	6	8.21	0.80	2.46	17	0.127	22	90	86	-16	702
Topic	4	8.45	0.69	2.30	15	0.127	21	89	89	-11	712
Smith	5	8.34	0.76	2.39	16	0.140	23	89	87	-11	660
Lebedeva	2	8.59	0.53	2.24	15	0.113	18	87	85	-18	663
Bujin	2	8.00	0.83	2.49	17	0.113	19	88	88	-13	778
√eldakova	1	8.48	0.68	2.24	15	0.113	17	91	89	-6	823
	Mean	8.35	0.73	2.37	15.8	0.122	19	89	87	-13	725
	Std. Dev.	0.23	0.09	0.10	0.91	0.012	2	1	1	4	70

# **Catherine Ibargüen**

Velocity, x=7.31m/s; Velocity, y=2.76m/s

projection angle=21.2°





Characteristics of the step in the individual best jumps in the women's triple jump final at the 2009 IAAF World Championships in Athletics

Name	Studied Attempt	Horizontal Velocity	Loss of Horizontal Velocity	Vertical Velocity	Angle of Projection	Take-off Duration	Inclination Angle	Trunk Angle TD	Trunk Angle TO	Lead-leg Angle TO	Lead-leg Velocity TO
	, nombr	[m/sec]	[m/sec]	[m/sec]	[°]	[sec]	[°]	[°]	[°]	[°]	[%sec]
Savigne	5	8.22	0.41	1.24	8.6	0.113	11	89	88	-33	586
Gay	4	7.30	0.82	1.70	13.1	0.160	17	89	82	-25	548
Pyatykh	6	7.46	0.74	1.93	14.5	0.140	15	89	79	-28	592
Topic	4	7.80	0.65	1.72	12.5	0.147	18	94	78	-20	639
Smith	5	7.38	0.96	1.84	14.0	0.160	17	88	75	-11	569
Lebedeva	2	7.80	0.79	1.84	13.3	0.147	19	86	73	-29	639
Bujin	2	7.37	0.63	1.57	12.0	0.147	14	85	75	-19	642
Veldakova	1	7.90	0.58	1.19	8.6	0.147	16	<b>9</b> 1	85	-25	507
	Mean	7.65	0.70	1.63	12.1	0.145	16	89	79	-24	590
	Std. Dev.	0.33	0.17	0.28	2.29	0.015	3	3	5	7	49

Catherine Ibargüen Vx=7.1m/s; Vy=1.32m/s

projection angle=11.3°





#### **JUMP PHASE**

Characteristics of the jump in the individual best jumps in the women's triple jump final at the 2009 IAAF World Championships in Athletics

Name	Studied Attempt			Horizontal Velocity	Loss of Horizontal Velocity	Vertical Velocity	Angle of Projection	Take-off Duration	Inclination Angle	Trunk Angle TD	Trunk Angle TO	Lead- leg Angle TO	Lead- leg Veloc ity TO
		[m/sec]	[m/sec]	[m/sec]	[°]	[sec]	[°]	[°]	[°]	[°]	[°/sec ]		
Savigne	5	6.87	1.35	2.67	21.2	0.147	21	92	87	-18	578		
Gay	4	6.07	1.23	2.57	22.9	0.173	19	90	81	-21	476		
Pyatykh	6	6.32	1.14	2.48	21.4	0.167	21	86	85	-18	578		
Торіс	4	6.89	0.91	2.14	17.2	0.153	18	86	75	-16	609		
Smith	5	6.00	1.38	1.78	16.5	0.187	22	86	74	-13	542		
Lebedeva	2	6.30	1.50	2.32	20.2	0.173	26	80	70	-22	613		
Bujin	2	6.11	1.26	2.80	24.6	0.147	18	86	76	-22	555		
Veldakova	1	6.70	1.20	2.24	18.5	0.160	21	85	81	-16	584		
	Mean	6.41	1.25	2.38	20.3	0.163	21	86	79	-18	567		
	Std. Dev.	0.36	0.18	0.33	2.80	0.014	3	4	6	3	44		

Catherine Ibargüen Vx=5.51m/s; Vy=2.19m/s

**Projection angle=24.4°** 





